


Friday's Featured Fixture

Lighting Complex Architectural Curves


Lalina—a ceiling & wall facing precision engineered optic.

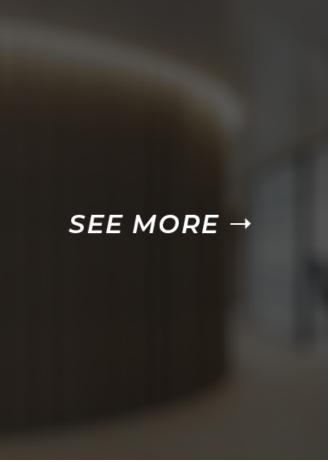




Adapt & Glow

Lalina is a field curvable and field cuttable luminaire that conforms to rounded architectural coves.





PRODUCT PAGE

Do you want your local Sales Representative to reach out to you? Click the button, fill out the form, and a rep will contact you shortly!

Click Here







To ensure delivery to your inbox (not bulk or junk folders), please add <u>marketing@performanceltg-email.com</u> to your address book. If you would no longer prefer to receive e-mails from Performance Lighting Systems, please use the Unsubscribe feature at the bottom.

Copyright © 2023, All rights reserved.

Our mailing address is: 5 Jenner Suite 130, Irvine, CA 92618

<u>unsubscribe from all emails</u> <u>update subscription preferences</u>